

LANXESS – Q2 2007 Results Call Operationally solid – stragically important step taken

Matthias Zachert, CFO

Safe harbour statement

This Presentation contains certain forward-looking statements, including assumptions, opinions and views of the Company or cited from third party sources. Various known and unknown risks, uncertainties and other factors could cause the actual results, financial position, development or performance of the company to differ materially from the estimations expressed or implied herein. The company does not guarantee that the assumptions underlying such forward looking statements are free from errors nor do they accept any responsibility for the future accuracy of the opinions expressed in this Presentation or the actual occurrence of the forecasted developments. No representation or warranty (express or implied) is made as to, and no reliance should be placed on, any information, including projections, estimates, targets and opinions, contained herein, and no liability whatsoever is accepted as to any errors, omissions or misstatements contained herein, and, accordingly, none of the Company or any of its parent or subsidiary undertakings or any of such person's officers, directors or employees accepts any liability whatsoever arising directly or indirectly from the use of this document.

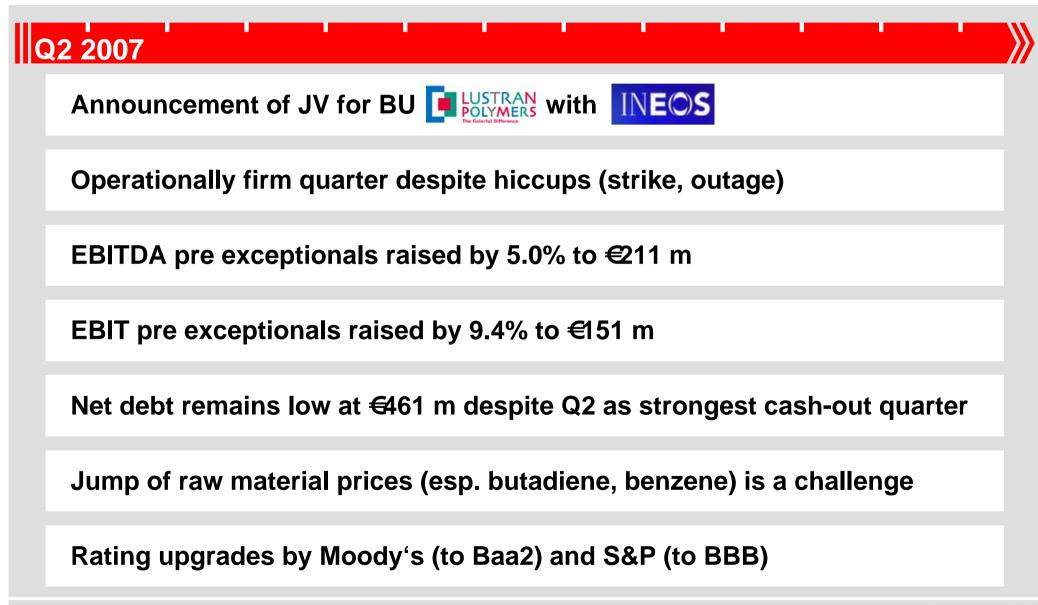


Agenda

- 1. Business highlights Q2 2007
- 2. Financial review Q2 2007
- 3. Business environment and guidance 2007



Highlights Q2 2007



August 2007



Agenda

- 1. Business highlights Q2 2007
- 2. Financial review Q2 2007
- 3. Business environment and guidance 2007



Q2 2007 financial overview: strong EBITDA performance in mostly benign business environment

(€m)	Q2 2006	Q2 2007	∆ in %	
Sales	1,751	1,727	-1.4%	 Organic sales increase offset by partfelia change
EBITDA pre except. margin	201 11.5%	211 12.2%	5.0%	offset by portfolio change (TPC) and unfavourable currency effects
Net Income	77	-59	n.m.	 Net income is distorted by exceptional write-offs in LUP and restructuring
Net Financial Debt	511*	461	-9.8%	expenses – Scheduled capex
Working Capital	1,523	1,470	-3.5%	increase for investments mainly in additional
Сарех	44	64	45.5%	capacities in BTR, SCP and SGO
Employees	16,481*	16,400	-0.5%	 Headcount reduction continues ahead of plan due to restructuring, slightly offset by hirings
* as per Dec. 31, 2006				mainly in Asia

Operationally firm quarter backing a strong 2007

Q2 2007 Results Presentation



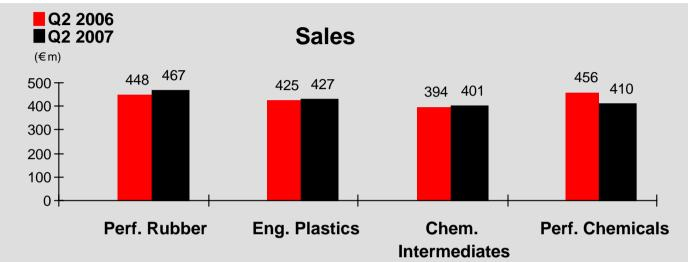
Operationally sound quarter affected by several special items

(€m)	Q2 2006	Q2 2007	∆ in %	
Sales	1,751	1,727	-1%	 Price increases of 1.8%
Cost of sales	-1,320	-1,332	1%	and higher volumes of
SG&A	-266	-231	-13%	1.9% were more than
R&D	-22	-23	5%	offset by unfavourable currency impact (-2.8%)
Other op. income / expense	-16	-185	>100%	and portfolio changes
thereof exceptionals	-11	-195	>100%	(-2.3%)
EBIT	127	-44	n.m.	 Other operating expenses include restructuring and
Net Income	77	-59	n.m.	M&A expenses, as well as
				"write-offs" for LUP
EBITDA	190	60	-68%	 EBIT and net income are distorted by write-offs in
thereof exceptionals	-11	-151	>100%	relation to the announced
EBITDA pre exceptionals	201	211	5%	LUP Joint Venture with INEOS

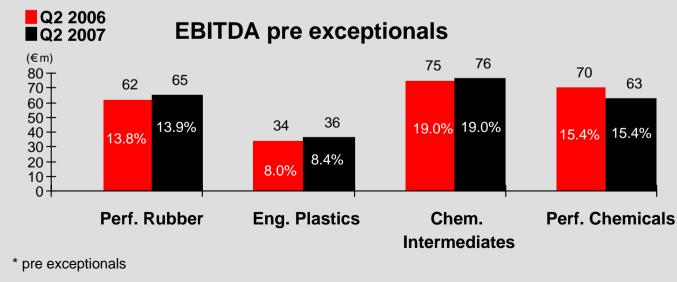
Strong Q2 results despite sharp rise of petrochemical raw material prices



Good margins maintained or improved



- All segments' sales increase except for Performance Chemicals, where sales were mainly reduced due to the absence of TPC
- Overall strong pricing and volumes



- EBITDA* overall increases despite unfavourable raw material impact
- LANXESS managed to retain margins or even slightly expand them in Performance Rubber and Engineering Plastics
- Margins in Performance
 Chemicals remain stable in spite
 of force majeure in FCC and
 sluggish U.S. demand





Performance Rubber: continuous operational strength despite jump in raw materials

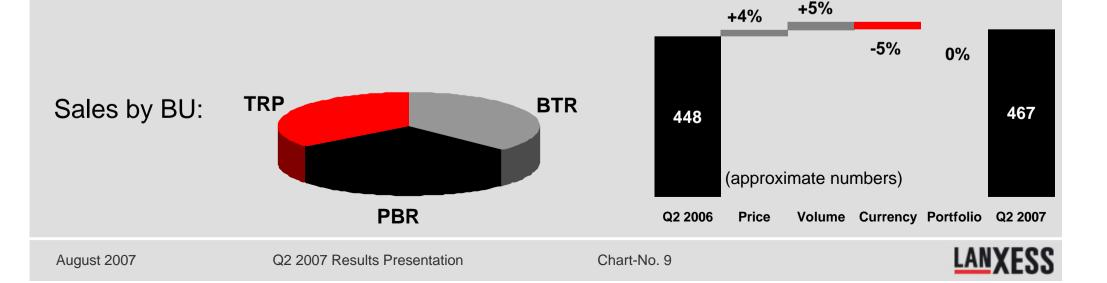
(€m)	Q2 2006	Q2 2007	
Sales	448	467	
EBIT	45	47	
Depr. / Amort.	17	18	
EBITDA	62	65	
EBITDA pre except.	62	65	
Margin	13.8%	13.9%	
Сарех	15	17	

 Sales increase as volumes and prices rise in all BUs, which more than compensates the strike in BTR and adverse currency effects

 Additional volumes from BTR expansion in Canada are well absorbed by the market

 Despite overall good price increases, especially PBR did not succeed to fully pass on substantially risen raw material costs (butadiene mainly) in Q2 yet.

 Some improvement in TRP on stronger prices and good demand



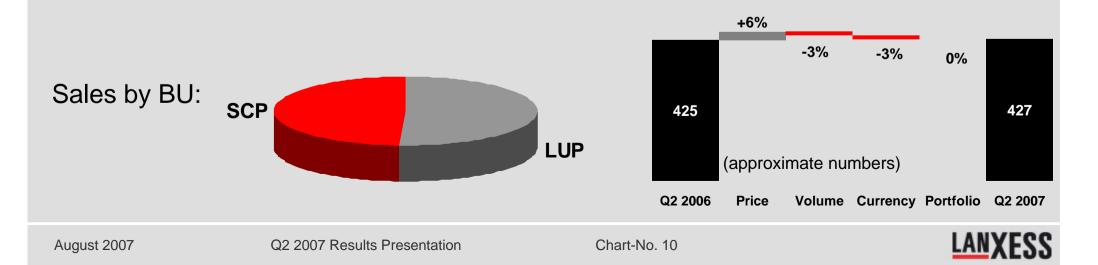
Engineering Plastics: strong SCP is almost offset by poor LUP performance

(€m)	Q2 2006	Q2 2007
Sales	425	427
EBIT	26	-157
Depr. / Amort.	8	51
EBITDA	34	-106
EBITDA pre except.	34	36
Margin	8.0%	8.4%
Capex	10	21

- Sales remained almost unchanged as positive pricing was offset by unfavourable volumes and currency effects
- LUP with lower sales due to weak volumes.
 EBITDA remains below Q2 2006 as risen raw material costs could not be passed on

 SCP with raw material based price increases for end-compounds and caprolactam combined with slight volume increases – profitability exceeds last year's level

 Capex increased on debottlenecking for SCP (PA 6) and investment in DuBay JV

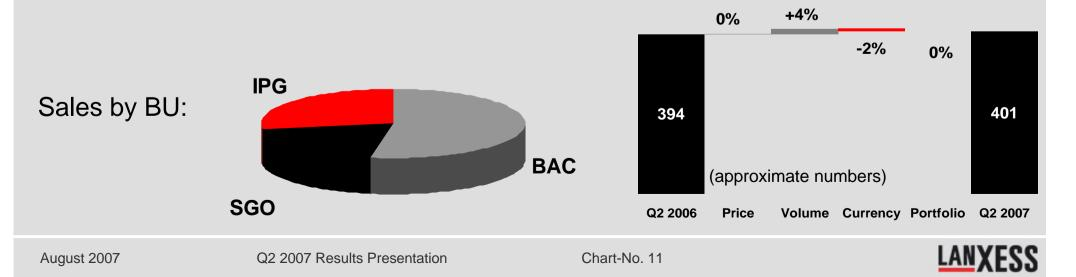


Chemical Intermediates: another excellent quarter

(€m)	Q2 2006	Q2 2007
Sales	394	401
EBIT	59	61
Depr. / Amort.	16	15
EBITDA	75	76
EBITDA pre except.	75	76
Margin	19.0%	19.0%
Capex	8	13

 Sales slightly increased as higher volumes in all BUs are partly offset by adverse currency effects

- BAC again achieves simultaneous price and volume increases amid healthy demand and in combination with improved cost structures offsets higher raw material prices
- SGO further improved from previous year's level, mainly driven by improved cost structure
- IPG continues to benefit mainly from strong volumes in the European construction industry overcompensating weaker U.S. volumes

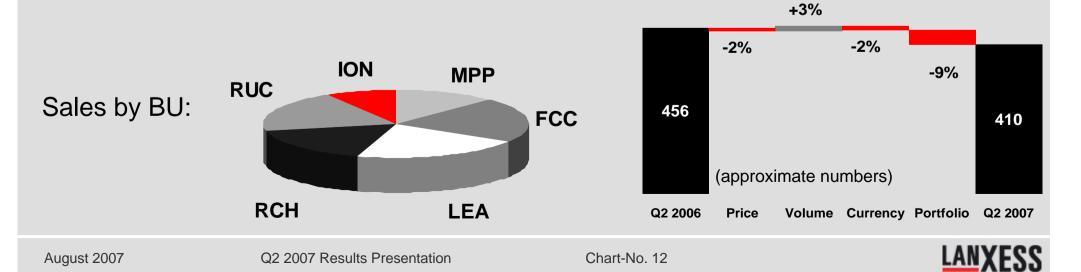


Performance Chemicals: good margins while EBITDA is limited by divestitures and RUC / FCC

(€m)	Q2 2006	Q2 2007
Sales	456	410
EBIT	56	48
Depr. / Amort.	14	15
EBITDA	70	63
EBITDA pre except.	70	63
Margin	15.4%	15.4%
Capex	11	10

 Reduced sales mainly due to the absence of TPC and unfavourable currency effects

- Price erosion effect on sales mainly in RUC and FCC was offset by stronger volumes in MPP and RUC
- Broadly stable performance of MPP, LEA, RCH and ION despite raw material pressures did not offset absence of contribution after divestment of TPC (€3-4 m) and weakness in FCC and RUC
- RUC's weakness vs. 2006 is expected to change to positive momentum as of Q3



Balance Sheet: remains strong

(€m)	Dec 31, 2006	Mar 31, 2007	Jun 30, 2007	(€m)	Dec 31, 2006	Mar 31, 2007	June 30, 2007
Non-current Assets	1,730	1,725	1,747	Stockholders' Equity	1,428	1,526	1,464
Intangible assets	41	41	40	thereof minority interest	25	26	26
Property, plant & equipment	t 1,465	1,468	1,439				
Equity investments	5	19	33	Non-current Liabilities	1,554	1,537	1,520
Other investments	4	4	4	Pension & post empl. provisio	ns 520	504	518
Financial assets	37	19	19	Other provisions	271	280	277
Deferred taxes	84	81	111	Financial liabilities	632	623	595
Other non-current assets	94	93	101	Tax liabilities	38	38	38
				Other liabilities	36	33	31
Current Assets	2,475	2,562	2,603	Deferred taxes	57	59	61
Inventories	1,047	1,076	1,112				
Trade accounts receivable	924	1,001	983	Current Liabilities	1,223	1,224	1,366
Financial assets	113	107	133	Other provisions	354	350	439
Other current assets	220	165	175	Financial liabilities	50	38	66
Liquid assets	171	213	200	Trade accounts payable	602	611	625
				Tax liabilities	36	63	80
				Other liabilities	181	162	156
Total Assets	4,205	4,287	4,350	Total Equity & Liabilities	4,205	4,287	4,350

"...LANXESS' strongly improved key credit ratios since the company separated..."*

* Source: Fitch Ratings' report August 2007

Q2 2007 Results Presentation



Cash Flow: cash generation again improved

(€m)	H1 2006	H1 2007
Profit before Tax	233	90
Depreciation & amortization	125	166
Result from investment in associate	-10	-11
Financial result	12	2
Cash tax payments	-26	-40
Changes in other assets and liabilities	-31	86
Operating Cash Flow before changes in WC	303	293
Changes in Working Capital	-206	-104
Operating Cash Flow	97	189
Investing Cash Flow	11	-110
thereof Capex	-81	-111
Financing Cash Flow	-114	-51

- Profit before tax burdened by impairments of €44 m and provisions for expected write-offs of €142 m in advance of the JV between BU LUP and INEOS
- Operating cash flow 2007 contains
 ~€35 m restructuring cash out
- Lower seasonal increase of working capital
- Investing cash flow comprises
 - Payout for first acquisition
 - Cash-in for sale of BU TPC in 2007
 - Cash-in for sale of BU FIB, PAP and in 2006
 - Cash infusion to BIS for previous year's loss

Cash generation from a healthy business continues



Delta-View: carve out of future Lustran Polymers savings

Phase* I+II+III+IV (€m)	2005	2006	2007e	2008e	2009e
P&L Expenses	0	0	-15	-15	-10
Cash outs	0	0	-20	-20	-10
Headcount reduction	0	0	-100	0	0
Cost reduction vs. prior year	0	0	-15	-20	-10
Cost reduction cumulative	0	0	-15	-35	-45
EBITDA improvement vs. prior year	0	0	-15	-15	-5
EBITDA improvement cumulative	0	0	• -15	-30	-35

Restructuring implementation continues according to plan

August 2007



Restructuring savings to be adjusted

Phase I+II+III+IV (€m)	2005	2006	2007e	2008e	2009e
P&L Expenses	-166	-31	-40	-30	-10
Cash outs	-10	-89	-120	-65	-10
Headcount reduction	~540	~650	~280	~40	0
Cost reduction vs. prior year	10	55	50	50	40
Cost reduction cumulative	10	65	115	165	205
EBITDA improvement vs. prior year	10	50	35	35	25
EBITDA improvement cumulative	10	60	* 95	130	155

All future figures are adjusted for the exit of Lustran Polymers. The main respective cumulative effects are:

- Reduction of expected cost reduction :~€45m by 2009
- Reduction of expected EBITDA improvement:~€35m by 2009
- Lower expected cash outs: ~€50 m by 2009

Restructuring implementation continues according to plan

August 2007



Agenda

- 1. Business Highlights Q2 2007
- 2. Financial review Q2 2007
- 3. Business environment and guidance 2007



LANXESS continues to expect a robust business environment in the second half 2007

Environment

- We continue to expect an environment with robust demand and supportive capacity utilization for the second half of 2007
- Raw materials are anticipated to be volatile on a high level. A slight sequential reduction of overall raw material prices is expected as of Q4, however still above previous year
- If the Euro were to remain above US\$ 1.35, this could adversely affect LANXESS' earnings by a single-digit million Euro figure as of Q4 2007

Guidance update for 2007

- FY 2007 EBITDA pre exceptionals is expected to increase to €700 €720 m. This includes
 ~€30 m for the first 9 months of LUP
- Capex expectation: €300 m +
- Underlying P&L tax rate seen around 30%, excluding effects from LUP JV. Reported tax rate will however be distorted due to LUP-divestment
- D&A around €300 €310 m (increase vs. 2006, mainly due to exceptional write-off in LUP)

Successful transformation continues



LANXESS Encrementary Chamineter

Energizing Chemistry



Appendix

Exceptional items incurred in Q2 2006 and 2007

(€m)	Q2 2006		Q2	2 2007	
	Exceptional	thereof D&A	Exceptional	thereof D&A	
Performance Rubber	0	0	0	0	
Engineering Plastics	0	0	186	44	Write-off BU LUP
Chemical Intermediates	0	0	0	0	
Performance Chemicals	0	0	0	0	
Reconciliation	11	0	9	0	Restructuring / M&A
Total	11	0	195	44	

August 2007



H1 2007 financial overview: strong EBITDA performance in mostly benign business environment

(€m)	H1 2006	H1 2007	∆ in %	
Sales	3,587	3,438	-4.2%	 Sales decrease due to
EBITDA pre except. margin	406 11.3%	430 12.5%	5.9%	portfolio changes and unfavourable currency effects – Net income is distorted
Net Income	159	32	-79.9%	by exceptional write-offs in LUP and restructuring
Net Financial Debt	511*	461	-9.8%	expenses – Capex rises on
Working Capital	1,523	1,470	-3.5%	investments mainly for additional capacities in
Сарех	81	111	37.0%	BTR, SCP and SGO – Headcount reduction
Employees	16,481*	16,400	-0.5%	continues on track due to restructuring, slightly
				offset by hirings mainly for Asia

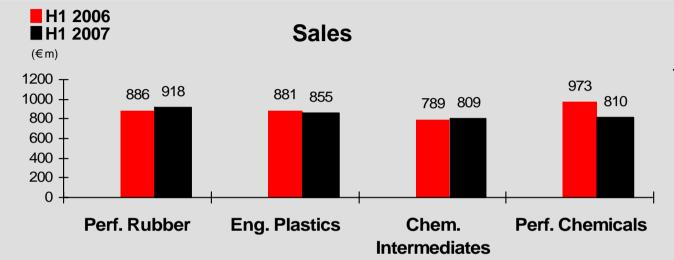
* as per Dec. 31, 2006

Strategically very successful quarter, operationally firm

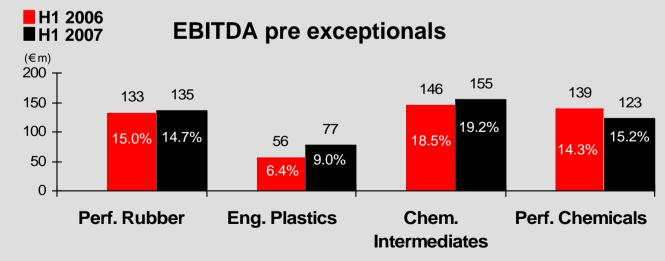
Chart-No. 22



Good margins maintained or improved



 Sales in Engineering Plastics and Performance Chemicals were reduced mainly due to the absence of BUs FIB, PAP and TPC



 EBITDA increases in all Segments except for Performance Chemicals, where absolute EBITDA is reduced due to the absence of TPC. EBITDA margin however increases.



Lustran Polymers transaction – impact on financial statements

Profit and Loss statement

- LUP is consolidated until first closing in Sept. 2007
- As of Q4 2007, LUP will have no impact on the operational result anymore. JV will be treated as financial asset, i.e. mirrored in the financial results
- Exceptional charges of €186 m in Q2 2007 at EBIT level, to mirror expected book losses. This includes €44 m impairment of fixed assets
- Impact on net income is ~€150 m
- No remnant costs in 2007, ~€10 m in 2008
- Restructuring financials have been re-evaluated and updated accordingly (~€50 m lower cash-outs, ~€35 lower EBITDA improvement)

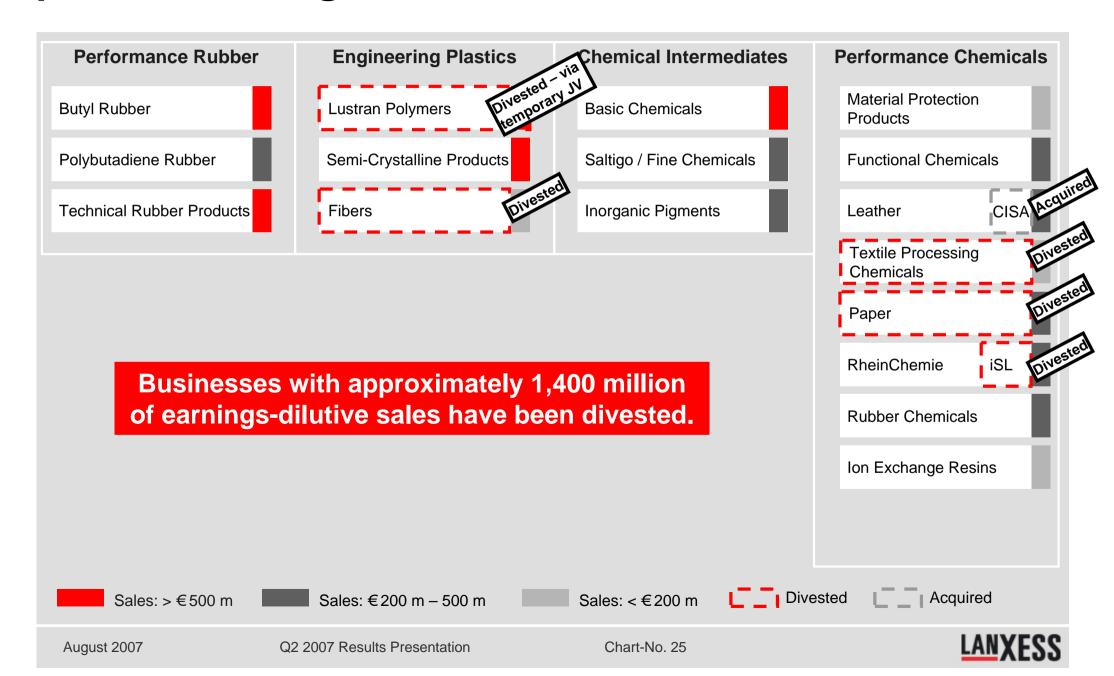
- Tax rate in 2007 will be distorted (~40%-50%)

Balance Sheet / Cash Flow

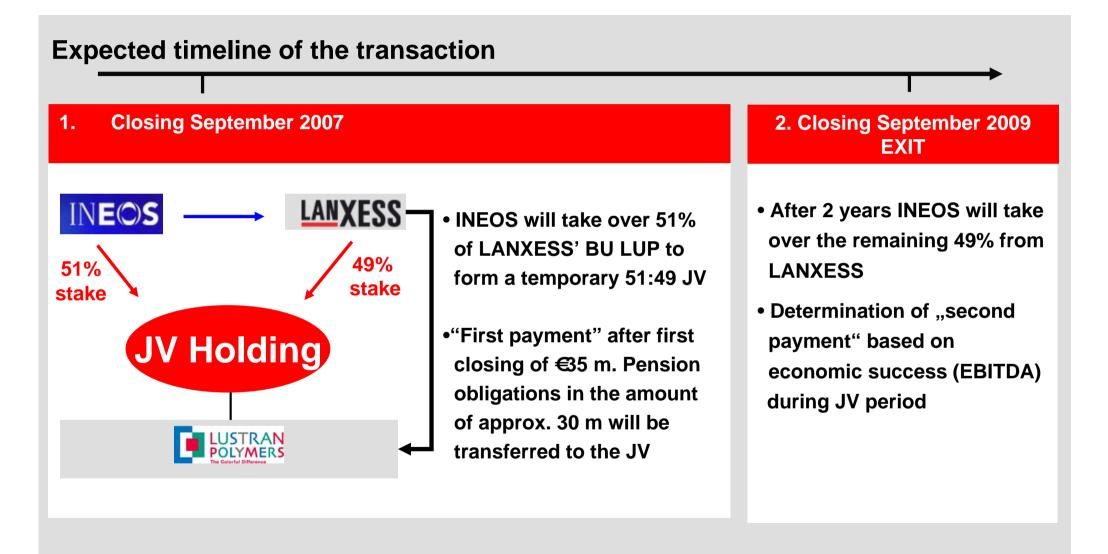
- Joint venture will be treated as investment in other affiliates ("at cost") after first closing in September 2007
- €142 m increase of provisions for expected writeoffs. Those provisions will be utilized in connection with the deconsolidation of LUP
- Cash inflow for "First Payment" of €35 m in Q4 2007 expected. "Second Payment" two years after first closing, amount depending on economic success during JV period (EBITDA x5)
- Tax credit due to write-offs will lead to lower tax cash outs in 2007 – 2010 (~€30-35m), with the majority in 2007



Successful transformation of LANXESS by active portfolio management



Lustran Polymers transaction – minority stake in JV with clearly defined exit after 2 years



Challenging mission accomplished: Solid future for a difficult asset

August 2007



Rationale of the Lustran Polymers transaction

Bundling of strength: INEOS and LANXESS

- INEOS is well backward integrated in crucial petrochemical derivatives (acrylonitrile, butadiene, styrene) – therefore the joint venture will have secured raw material access
- "Raw material powerhouse" INEOS combined with leading and acknowledged ABS producer LANXESS

Attractive exit opportunity for LANXESS

- After two years of restructuring and realigning LUP, we exit a business which was thought to be "non sellable"
- Through JV approach with predefined exit after two years we:
 - a) harvest the results of our initiated restructuring
 - b) benefit from the expected performance improvements of the new joint venture



c) reduce potential downside risk


Building a new and stronger player in a challenged ABS market



LANXESS after LUP exit - stronger than ever

Continuously improving the structure of the company

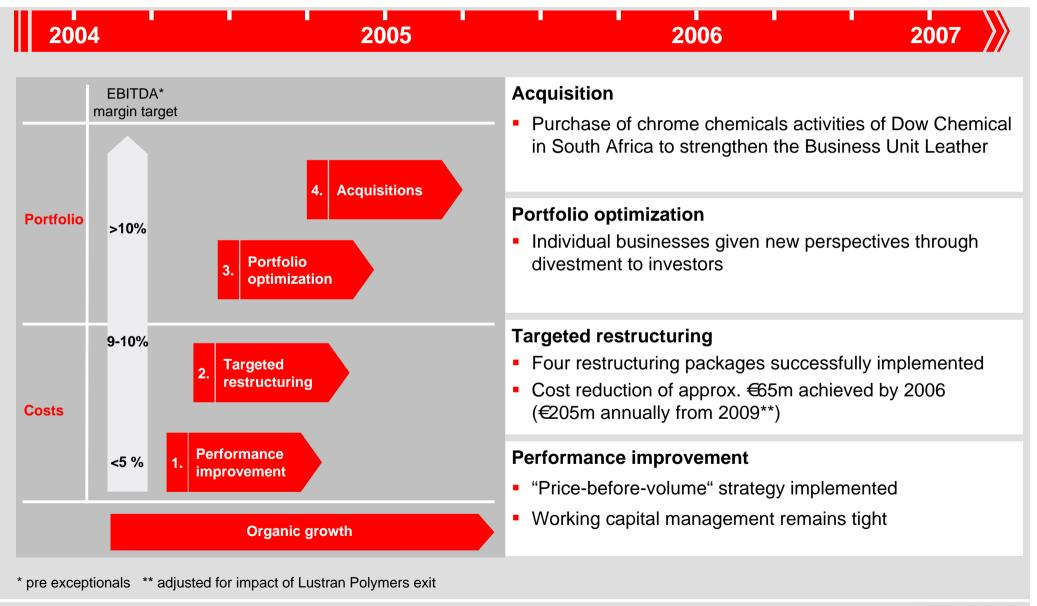
- A high risk factor has been removed; LUP was a loss making business in a cyclical trough
- Degree of dependency of petrochemical raw materials will be reduced significantly by approx. 1/3
- Business portfolio becomes considerably less cyclical and more focused on specialties
- After recent portfolio adjustments (LUP, PAP, TPC, FIB) the remaining businesses represent a much stronger portfolio
- Exit of a capital intensive low margin business
 Margins and ROCE will improve



Creating value for all stakeholders



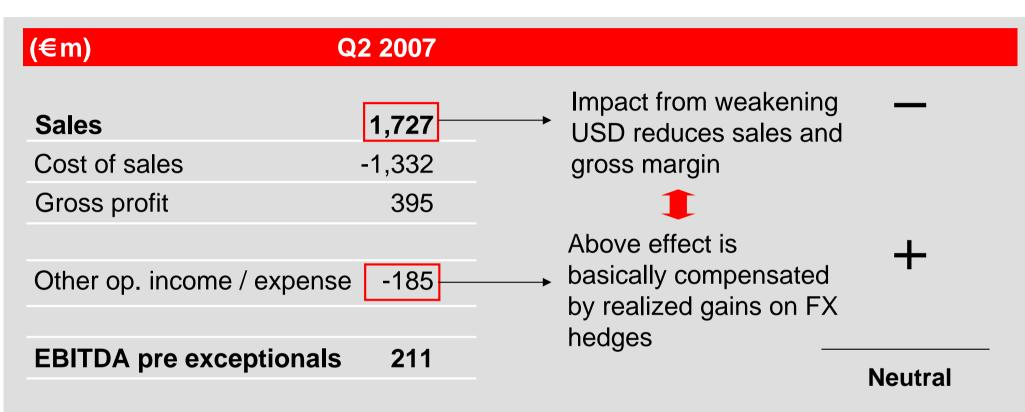
Consistent improvement as four-phase strategy is being implemented



August 2007



Hedging policy: Protecting EBITDA from foreign currency fluctuations



Short-term: No major effect on profits

Long-term: If USD / Euro persists above 1.35, potentially single digit million effect on result as of Q4 2007

Effect of currency hedges needs to be considered when reading the P&L

August 2007



Financial Calendar 2007

Financial Calender

Capital Market Day

Q3 Results 2007

September 17 / 18 November 14, 2007

August 2007



Abbreviations

Performance Rubber

BTR	Butyl Rubber
PBR	Polybutadiene Rubber

TRP Technical Rubber Products

Chemical Intermediates

BAC	Basic Chemicals
SGO	Saltigo
IPG	Inorganic Pigments

Engineering Plastics

- LUP Lustran Polymers
- SCP Semi-Crystalline Products

FIB Fibers

Performance Chemicals

MPP	Material Protection Products
FCC	Functional Chemicals
LEA	Leather
TPC	Textile Processing Chemicals
PAP	Paper
RCH	Rhein Chemie
RUC	Rubber Chemicals
ION	Ion Exchange Resins



Contact details

Michael Pontzen (Head of IR)

Tel.:+49-214 30 43804Fax.:+49-214 30 959 43804Mobile:+49-175 30 43804Email:Michael.Pontzen@lanxess.com

Tanja Satzer

Tel.:+49-214 30 43801Fax.:+49-214 30 959 43801Mobile:+49-175 30 43801Email:Tanja.Satzer@lanxess.com

Oliver Stratmann

+49-214 30 49611 +49-214 30 959 49611 +49-175 30 49611 Oliver.Stratmann@lanxess.com

Dr. Gerd Zelesny

+49-214 30 71416 +49-214 30 959 71416 +49-175 30 71416 Gerd.Zelesny@lanxess.com

Please visit our website at: www.lanxess.com

