

Virkon[®] LSP

Multipurpose Broad Spectrum
Synthetic Phenolic Farm Disinfectant

Flexibility and broad spectrum activity. Efficacy against viruses, bacteria and fungi in a wide range of temperatures and in the

presence of organic challenge.



LANXESS

Virkon° LSP

Composition

Virkon®LSP is a synergistic blend of synthetic phenolics specifically designed to provide flexibility of application with broad spectrum activity and efficacy against viruses, bacteria and fungi in a wide range of temperatures and in the presence of organic challenge.



Virkon® LSP provides a highly convenient multipurpose biosecurity solution for a wide range of disinfectant applications including:

- Surfaces
- Equipment
- Boot dips
- Wheel dip
- Thermal fogging

Independently proven broad spectrum killing power

Virkon® LSP has a significant number of efficacy studies supporting approved label claims against OIE listed diseases, including; exotic Highly Pathogenic Avian Influenza (HPAI), Newcastle Disease (ND), African Swine Fever (ASF), Porcine Reproductive and Respiratory Syndrome (PRRS), Foot and Mouth Disease (FMD), and *Salmonella*.

The broad spectrum efficacy of Virkon® LSP has been independently proven effective against an extensive portfolio of viral and bacterial disease-causing organisms using a wide range of contact times, temperatures and organic challenge. Additionally, Virkon® LSP is UK DEFRA Approved for Foot and Mouth Disease (FMD), Swine Vesicular Disease (SVD), Diseases of Poultry (DoP), Tuberculosis Orders (TB) and General Orders (GO).

Proven to kill on farm as well as in the laboratory

Proven on-farm efficacy offers producers the reassurance and knowledge that the product they are using will be effective in real farm conditions, where varying temperatures and high levels of organic challenge can present serious problems to other disinfectant technologies.

The robust formulation of Virkon® LSP is also independently proven to penetrate biofilms that can help protect disease-causing pathogens such as *Pseudomonas aeruginosa*, on walls, pen railings and





equipment. This additional benefit provides reassurance that Virkon® LSP disinfectant solution will penetrate any organic matter that may be left behind after the cleaning stage, and kill the pathogens concealed inside.

Superior cold temperature performance

The ability of a disinfectant to work well at low temperatures contributes to the value of its use on a daily basis. Virkon® LSP remains effective against disease-causing organisms at 4°C.



Routine disinfection of surfaces & equipment

Prior to any disinfection stage of a biosecurity programme, ensure that all surfaces and equipment have been thoroughly cleaned using a LANXESS Biosolve® heavy-duty detergent, then rinsed with clean water and allowed to dry, prior to applying Virkon® LSP disinfectant solution. Please note, Virkon® LSP can only be used for the terminal disinfection stage on egg layer farms.

Surface disinfection	Dilution rate	Application
Routine general pre-cleaned surface disinfection	1:400 - 1:200 (25-50ml of Virkon® LSP concentrate per 10 litres of water)	In conditions of low soiling and temperatures of 20°C and above, apply at 1:400. For all other conditions, use at 1:200. Using a pressure washer or other mechanical sprayer, apply Virkon® LSP solution at a rate of 300 ml/m² (or to the point of "run-off). Allow a contact time of 10 to 30 minutes*. Leave to dry.

(*for UK DEFRA applications, use a minimum contact time of 30 minutes)

Equipment disinfection	Dilution rate	Application	
Routine disinfection of moveable equipment	1:200 (50ml of Virkon® LSP concentrate per 10 litres of water)	Using a pressure washer or other mechanical sprayer, apply Virkon® LSP solution to the point of "run-off".	
General equipment	por to made at manery	Equipment may be dipped in Virkon® LSP solution for a maximum of 60 minutes.	
		Allow a contact time of 10 to 30 minutes and leave to dry before reuse.	
NB. Equipment can be dipped in a 1:200 or 1:400 Virkon® LSP disinfectant solution for a maximum of 60 minutes.			

Disease challenge & emergency disease outbreak situations

For control of specific pathogen challenges, the in-use dilution rate of Virkon® LSP should be amended to that at which it was proven effective; see the efficacy data tables for precise dilution rates. In emergency disease outbreak situations, use Virkon® LSP at a 1:100 dilution for all routine disinfection biosecurity measures.

Disinfection	Dilution rate	Application
Surfaces, equipment, boot dip & vehicle wheel spray disinfection	1:100 (100ml of Virkon® LSP concentrate per 10 litres of water)	Use as instructed as per the routine general farm application guide above.

Thermal Fogging Disinfection

Use	Dilution rate	Application
Thermal fogging (Terminal disinfection, as part of a biosecurity cleaning and disinfection programme)	2 ml/m³ of Virkon® LSP Prepared as a solution to be applied at 15.5 ml/m³ e.g. 78% water, 9% monopropylene glycol (MPG) and 13% Virkon® LSP	Fill the thermal fogging machine with the required volume of Virkon® LSP solution*. Direct the nozzle of the fogger into the building, with the air intake situated outside of the building, and activate. Leave the building closed for a minimum of 60 minutes and allow mist to fully disperse before re-entering.


Footwear & vehicle wheels

Disinfectant boot dips


Prepare a fresh solution directly in the boot dip container, at a 1:200 routine dilution rate (1:100 for emergency disease control), ensuring that any old solution is disposed of before commencing.

How to make a Virkon® LSP disinfectant boot dip - preparing the solution


STEP 1



STEP 2



STEP 3

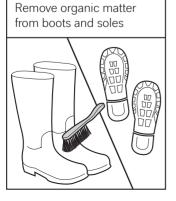


STEP 4




How to use a Virkon® LSP disinfectant boot dip

STEP 1



STEP 2



STEP 3



STEP 4



^{*}To calculate the required volume of solution, multiply 15.5 ml by the volume of the shed in m^3 . Prepare this solution by mixing 13% Virkon® LSP, 9% MPG and 78% water. (Example for a $3000m^3$ shed: 15.5 ml x $3000m^3$ = 46500m or 46.5 L of solution // 13% Virkon® LSP = 6L//9% MPG = 4.2L//78% water = 36.3L).

Disinfectant wheel dip baths

Prepare the Virkon® LSP solution, at a 1:200 dilution rate, directly in the vehicle disinfectant wheel dip bath ensuring that any old solution is suitably disposed of before commencing. Replace the disinfectant when soiled, or more frequently if heavy traffic is encountered.



Summary efficacy data for Virkon® LSP

Viruses	Test method	Dilution rate	Contact time (mins)
African Swine Fever (ASF)	EN 14675 (modified)	1:400	1
Avian Influenza (AI) H3N2	US EPA Guideline	1:400	10
Avian Influenza (AI) H5N1	US EPA Guideline	1:1000	10
Avian Influenza (AI) H3N8	EN 14675 (modified)	1:400	5
Avian Influenza (AI) H5N8	EN 14675 (modified)	1:500	1
Bovine enterovirus (ECBO)	EN 14675	1:100	10
Bovine Viral Diarrhoea (BVD)	US EPA Guideline	1:200	10
Foot and Mouth Disease (FMD)	UK DEFRA Protocol	1:1100	30
Infectious Bronchitis (IB)	US EPA Guideline	1:400	10
Infectious Bursal Disease (IBD or Gumboro)	US EPA Guideline	1:75	60
Infectious Bursal Disease (IBD or Gumboro)	US EPA Guideline	1:50	10
Infectious Laryngotracheitis (ILT)	US EPA Guideline	1:400	10
Newcastle Disease (ND)	UK DEFRA Protocol	1:90	30
Newcastle Disease (ND)	US EPA Guideline	1:600	10
Porcine Epidemic Diarrhoea (PED)	US EPA Guideline	1:600	10
Porcine Reproductive and Respiratory Syndrome (PRRS)	US EPA Guideline	1:600	10
Swine Influenza (SI)	US EPA Guideline	1:400	10
Swine Vesicular Disease (SVD)	UK DEFRA Protocol	1:50	30

Fungi & Yeasts	Test method	Dilution rate	Contact time (mins)
Aspergillus niger	AOAC Method	1:200	10
Candida albicans	AOAC Method	1:400	10
Trichophyton mentagrophytes	AOAC Method	1:200	10

The specified uses and registered claims for Virkon® LSP may vary from country to country. Please contact LANXESS directly to verify country–specific approved usages. See page 6 for contact details.



Summary efficacy data for Virkon® LSP

Bacteria	Test method	Dilution rate	Contact time (mins)
Campylobacter jejuni	AOAC Method	1:200	10
Campylobacter jejuni	EN 1656 (modified)	1:200	10
Escherichia coli (ESBL)	EN 1656 (modified)	1:400	10
Escherichia coli O157:H7	AOAC Method	1:400	10
Escherichia coli	AOAC Method	1:600	10
Klebsiella pneumoniae (ESBL)	EN 1656 (modified)	1:400	30
Mycoplasma hyopneumoniae	AOAC Method	1:200	10
Mycoplasma bovis	AOAC Method	1:200	10
Pseudomonas aeruginosa	AOAC Method	1:400	10
Pseudomonas aeruginosa	Biofilm method ASTM E2799-12	1:400	60
Salmonella enteritidis	EN 1656 (modified)	1:200	10
Salmonella enterica	AOAC Method	1:400	10
Salmonella enterica serotype Typhimurium	AOAC Method	1:200	10
Salmonella infantis	EN 1656 (modified)	1:200	10
Salmonella Typhimurium (monofasic)	EN 1656 (modified)	1:200	10
Streptococcus suis	AOAC Method	1:200	10
Staphylococcus aureus	AOAC Method	1:400	10

Mycobacteria	Test method	Dilution rate	Contact time (mins)
Mycobacterium terrae	EN 14204	1:100	30
Mycobacterium avium	EN 14204	1:100	30

Mycobacterium terrae is a surrogate for Mycobacterium tuberculosis and Mycobacterium avium for Mycobacterium species in the veterinary area.





Antec International Limited LANXESS Material Protection Products Windham Road, Chilton Industrial Estate, Sudbury, Suffolk, CO10 2XD United Kingdom

Tel: +44 (0)1787 377305 biosecurity@lanxess.com biosecuritysolutions.lanxess.com lanxess.com This information and our technical advice – whether verbal, in writing or by way of trials – is subject to change without notice and given in good faith but without warranty or guarantee, express or implied, and this also applies where proprietary rights of third parties are involved. Our advice does not release you from the obligation to verify the information currently provided - especially that contained in our safety data and technical information sheets - and to test our products as to their suitability for the intended processes and uses. The application, use and processing of our products and the products manufactured by you on the basis of our technical advice are beyond our control and, therefore, entirely your own responsibility. Our products are sold in accordance with the current version of our General Conditions of Sale and Delivery.

The specified uses and registered claims for the product may vary from country to country. Please contact LANXESS to verify country-specific approved uses.

Use biocides safely. Always read the label and product information before use.

©2022 LANXESS. Virkon®, LANXESS, the LANXESS Logo and any associated logos are trademarks or copyrights of LANXESS Deutschland GmbH or its affiliates. All trademarks are registered in many countries worldwide.